#### **Product data sheet**

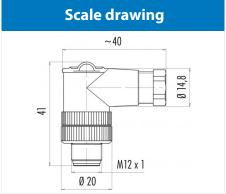
# Automation technology - sensors and actuators

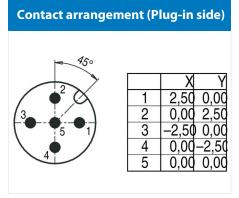


Product description M12-A male angled connector, Contacts: 5, 6.0 - 8.0 mm, not shielded, screw clamp, IP67, UL

M12-A series 713 Order number 99 0437 69 05







You can find the component part drawing and assembly instructions on the next page.

## **Technical** data

#### **General values**

Connector design Connector locking system Termination Wire gauge (mm) Wire gauge (AWG) Cable outlet Upper limit temperature Lower limit temperature Customs tariff number Packaging Unit

#### **Cable data**

Approval 1

male angled connector screw 100

screw clamp max. 0.75 mm<sup>2</sup> max. 18 6.0 - 8.0 mm 85 °C – 40 °C 85369010

UL

#### **Electrical values**

Rated current (40 °C) 4 A (3 A UL) Rated voltage 60 V 1500 V Rated impulse voltage Pollution degree Overvoltage category П Insulating material group  $> 10^{8} \, \Omega$ Insulation resistance EMC compliance not shielded Degree of protection Mechanical operation > 50 Mating cycles

### Material

Contact material Contact plating Contact body material Housing material Locking material REACH SVHC

CuZn (brass) CuSnZn (Optalloy) PA PA plastic CAS 96-45-7 (Imidazolidine-2-thione) CAS 7439-92-1 (Lead)

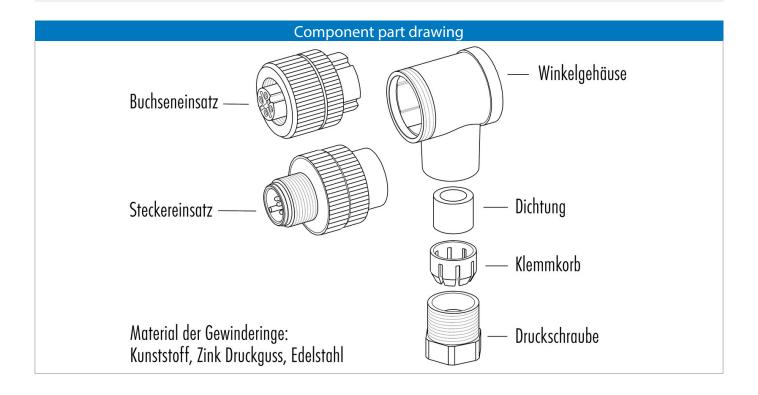
#### **Product data sheet**

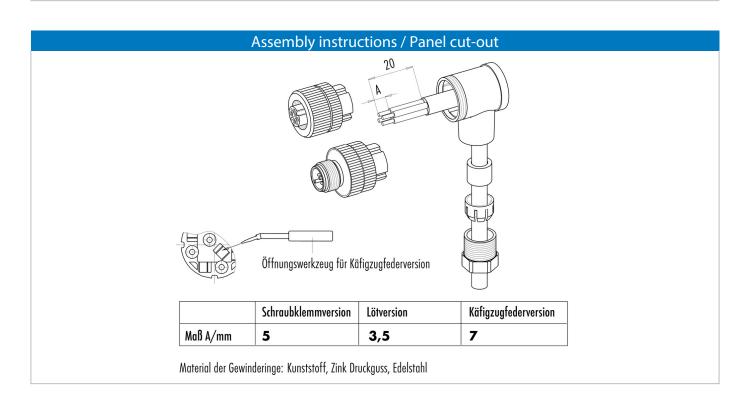
# Automation technology - sensors and actuators



Product description M12-A male angled connector, Contacts: 5, 6.0 - 8.0 mm, not shielded, screw clamp, IP67, UL

Area M12-A series 713 Order number 99 0437 69 05





#### **Product data sheet**

# Automation technology - sensors and actuators



Product description M12-A male angled connector, Contacts: 5, 6.0 - 8.0 mm, not shielded, screw clamp, IP67, UL

Area M12-A series 713
Order number 99 0437 69 05

### Security notices

The connectors are designed for use in plant, control system and electrical equipment. The end user is responsible for checking whether the connectors are suitable for use in other applications.

Connectors with degree of protection IP 67 and IP 68 are not suitable for use under water. When used outdoors, the connectors must be separately protected against corrosion. For further information about IP degrees of protection refer to 'Technical support' in the Download Centre.

To lock the cable connector to the equipment connector, the threaded ring is tightened until it is 'finger-tight' (approx. 50 cNm).